

# **PRODUCT DATASHEET** DL SLIM SQ 210 18 W 4000 K WT

# DOWNLIGHT SLIM SQUARE | Flat downlights with integrated driver, square shape



## **AREAS OF APPLICATION**

- Direct replacement for luminaires with compact fluorescent lamps
- General illumination
- Public areas
- Stairways
- Corridors
- Foyers
- Shops

#### **PRODUCT BENEFITS**

- Very slim housing
- Low installation depth
- High luminous efficacy
- Energy savings up to 60 % (compared to luminaires that use CFL lamps)
- Very homogenous light
- Functional design
- Easy installation with fast connection
- Simple installation thanks to integrated driver

### **PRODUCT FEATURES**

- Small visible bezel
- Connector box with push wire terminal for tool-free connection
- Light guide made of non-yellowing PMMA for long lifetime



# **TECHNICAL DATA**

## Electrical data

Nominal wattage	18.00 W
Operating mode	Integrated LED driver
Nominal voltage	220240 V
Power factor λ	0.50
Mains frequency	50/60 Hz
Max. no. of lum. on circuit break. B16 A	44
Max. no. of lum. on circuit break. C10 A	35
Max. no. of lum. on circuit break. C16 A	56
Inrush current	17.0 A
Total harmonic distortion	< 20 %
Inrush current time T <sub>h50</sub>	56 µs

## Luminaire control gear data

Ouput current	295 mA
ECG - Output ripple current	<6.5 %

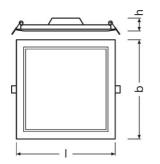
#### Photometrical data

Color temperature	4000 К
Luminous flux	1530 lm
Luminous efficacy	85 lm/W
Standard deviation of color matching	<6 sdcm
Light color (designation)	Cool White
Color rendering index Ra	>80

## Light technical data

Beam angle	120 °

## Dimensions & weight



Length	225.0 mm
Width	225.0 mm
Height	30.0 mm
Product weight	527.00 g
Mounting length	210.0 mm
Mounting width	210.0 mm

# Colors & materials

Body material	Polycarbonate (PC)
Product color	White
Housing color	White
Cover material	Polycarbonate (PC)
Light emitting surface material	Polycarbonate

## Temperatures & operating conditions

Ambient temperature range	-20+50 °C

#### Lifespan

Lifespan L70/B50 at 25 °C	30000 h
Lifespan L80/B10 at 25 °C	20000 h
Lifespan L90/B10 at 25 °C	12000 h
Number of switching cycles	50000

# Additional product data

Mounting type	Recessed
Mounting location	Ceiling / Wall

# Capabilities

## Завантажено з e27.com.ua PRODUCT DATASHEET

Type of connection	Screwless terminal, 2-Pole
LED module replaceable	Not replaceable

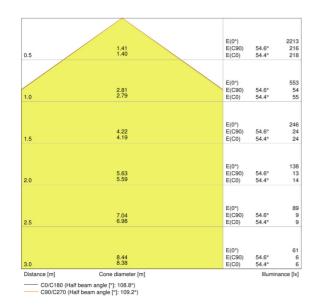
#### Certificates & standards

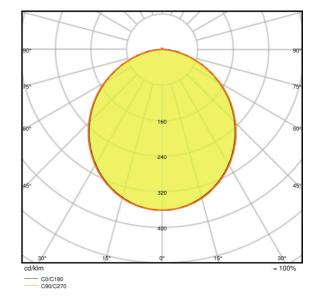
Protection class IK (shock resistance)	IK03
Glow Wire Test according to IEC 695-2-1	650 °C
Photobio. safety group acc. to EN62471	RG 0
Protection class	II
Type of protection	IP20
Standards	CE/CB/EAC/RoHS

## Logistical data

Temperature range at storage	-30+70 °C

## Light Distribution





## LDC typ cone

# LDC typ polar

## **EQUIPMENT / ACCESSORIES**

## - Surface mounting frames available as accessories

# LOGISTICAL DATA

Product code Packaging unit (Pieces/Unit) Dimensions (length x width x Gross weight Volume height)
---

## Завантажено з e27.com.ua PRODUCT DATASHEET

4058075079359	Folding carton box 1	45 mm x 250 mm x 230 mm	610.00 g	2.59 dm³
4058075079366	Shipping carton box 6	290 mm x 270 mm x 250 mm	3991.00 g	19.58 dm³

The mentioned product code describes the smallest quantity unit which can be ordered. One shipping unit can contain one or more single products. When placing an order, for the quantity please enter single or multiples of a shipping unit.

#### **REFERENCES / LINKS**

For Guarantee see

www.ledvance.com/guarantee

#### DISCLAIMER

Subject to change without notice. Errors and omission excepted. Always make sure to use the most recent release.